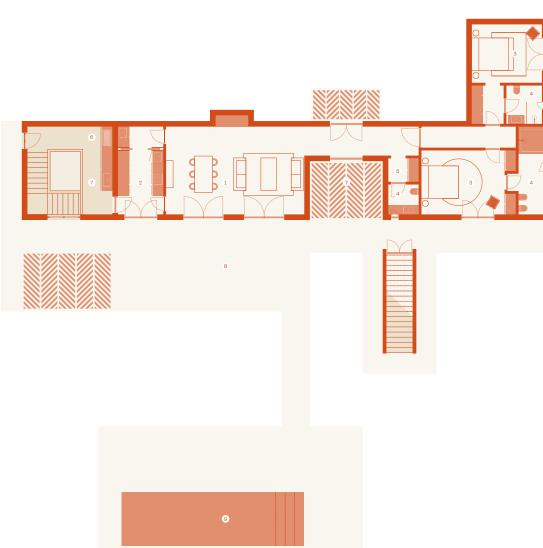
S03		TYPOLOGY 2	
	2226	Lot size	m²
	237	Living Area	m²
	72	Terrace	m²
		FLOOR 0	
	1	Living Room	
	2	Kitchen	
	3	Bedroom	
	4	Bathroom	
	5	Storage	
	6	Outdoor kitchen	
	7	Courtyard	
	8	Deck	
	9	Swimming Pool	
	N T		







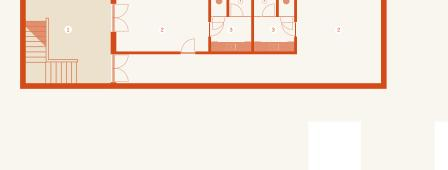
This is a simplified representation of the building. Measurements may vary and the location of the pool is indicative. For accurate information, please refer to the architectural plans.

TAN

## SAMA

		<b>S03</b>	TYPOLO	GY 2
		2226 237 72	Lot size Living Area Terrace	m² m² m²
			FLOOR -1	
3 3 2		1 2 3	Courtyard Service area Bathroom	

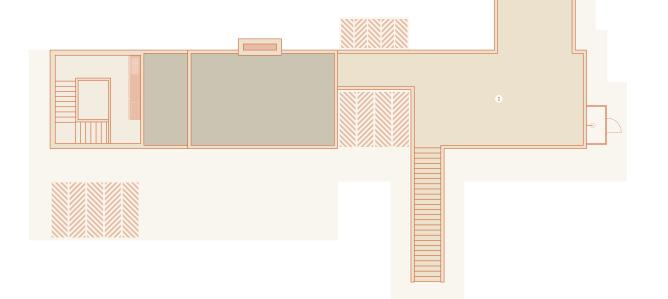






## SAMA

S03	TYPOLOGY 2	
2226	Lot size	m²
237	Living Area	m²
72	Terrace	m²
	TERRACE	
1	Terrace	





ΓΔΝ

- INVESTMENTS

